

6042 Cornerstone Court West, Suite B San Diego, CA 92121

Tel: 1.858.202.1401 Fax: 1.858.481.8694 Email: info@bpsbioscience.com

Data Sheet

ACE2, His-Tag

Human, Recombinant, C-terminal His-tag

Catalog #: 11003

Lot #: 131001 **Conc:** 0.14 mg/ml

Formulated in: 40 mM Tris pH 8.0, 110 mM NaCL, 2.2mM KCl, 200 mM Imidazole and 20% glycerol.

Stability: At least 6 months at -80°C. *Avoid freeze/thaw cycles.*

References:

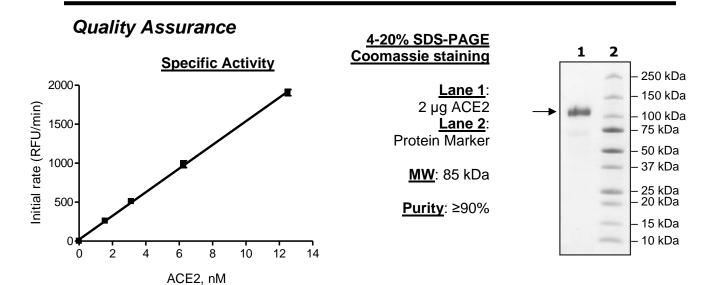
- 1. Oudit, G.Y., et al., Trends in Cardio. Med. 2003 Apr;13(3):93-101.
- 2. Donoghue, M., et al., Circulation Research. 2002 Sep;87:e1-e9

<u>Description</u>: Human Angiotensin converting enzyme 2 (ACE2) also known ACEH, GenBank Accession No. NP_068576.1, a.a. 18-740, with a C-terminal His-tag, expressed in a HEK293 expression system. MW=85 kDa.

Assay Conditions: ACE2 exopeptidase activity was measured in a 50 µl reaction containing L-Phe quantification reagents in 50 mM Tris pH8.0, as previously described. Fluorescence intensity was kinetically recorded at 555 nm excitation/585 nm emission, and net initial rates, measured in RFU/min, were used to plot the results.

Applications:

As an exopeptidase, ACE2 is useful for the study of enzyme kinetics and to screen for inhibitors. As a cell receptor for coronaviruses infection, including 2019-nCoV, ACE2 is useful for the study of protein-protein interactions.



OUR PRODUCTS ARE FOR RESEARCH USE ONLY. NOT FOR DIAGNOSTIC OR THERAPEUTIC USE.

6042 Cornerstone Court West, Suite B

San Diego, CA 92121 Tel: 1.858.202.1401 Fax: 1.858.481.8694

Email: info@bpsbioscience.com

ACE2:2019-CoV Spike Protein Binding

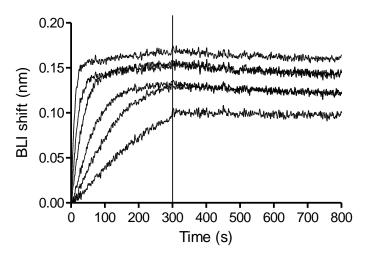


Figure 1. 2019-nCoV Spike Protein/Human ACE2, His-tag BLI. Loaded Human ACE-2 His-tag (BPS Bioscience, 11003) on Anti-His biosensor can bind 2019-nCoV Spike Protein (RBD, mFc Tag) (Sino, 40592-V05H) with an affinity constant of 2 nM as determined in BLI assay (Life Probe Gator).

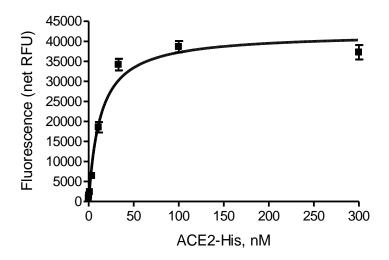


Figure 2. 2019-nCoV Spike Protein/Human ACE2, His-tag DELFIA. Immobilized 2019-nCoV Spike Protein (RBD, mFc Tag) (Sino, 40592-V05H) at 4 μg/ml (200 μl/well) can bind human ACE2, His-tag (BPS Bioscience, 11003) with a linear range of 1-50 nM. Bound human ACE2, His-tag was quantified with MAb Anti 6HIS-Tb cryptate (Cisbio, 61HISTLB), measuring fluorescence intensity at 340 nm excitation/550 nm emission.

OUR PRODUCTS ARE FOR RESEARCH USE ONLY. NOT FOR DIAGNOSTIC OR THERAPEUTIC USE.